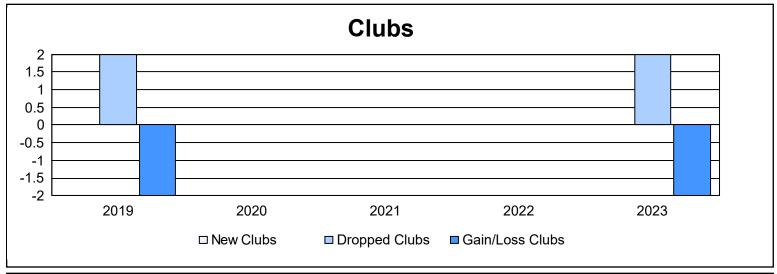
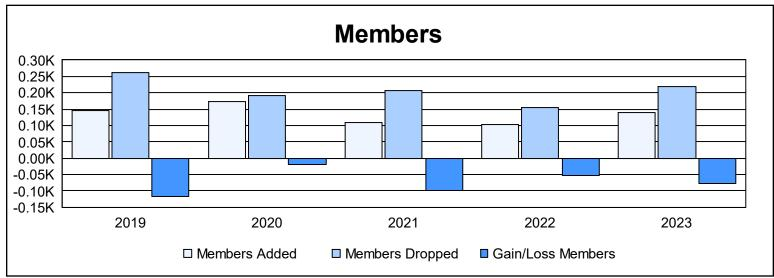
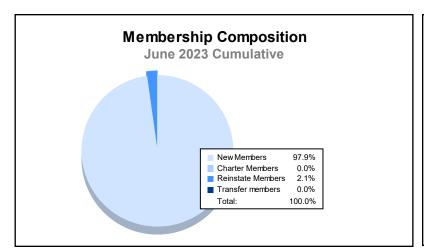
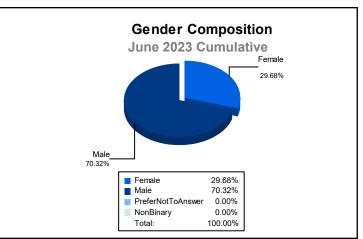
District 334 E As of June 2023 Cumulative

Year	New Clubs	Dropped Clubs	Gain/ Loss Clubs	New Members	Charter Members	Reinstate Members	Transfer Members	Total Member Added	Total Members Dropped	Gain/ Loss Members
2018-2019	0	2	-2	139	0	3	5	147	263	-116
2019-2020	0	0	0	167	0	3	2	172	191	-19
2020-2021	0	0	0	104	0	4	0	108	206	-98
2021-2022	0	0	0	100	0	1	2	103	156	-53
2022-2023	0	2	-2	138	0	3	0	141	218	-77
Average	0	1	-1	130	0	3	2	134	207	-73









MBR0065 Page 2 of 2 9/8/2023 4:12:23PM